# 7

## **Value-Based Allocation**

In a many-core HPC data centers, jobs arrive at different moments of time and they need to be serviced by allocating on the available system cores at run-time. In doing so, the value (utility) achieved by servicing the jobs should be maximized while trying to minimize the overall energy consumption during system operation as mentioned earlier. A job may contain a number of dependent/independent tasks or processes to be allocated on the system cores. The allocation results for each job determine the value to be achieved and also energy consumption, and thus allocation process needs to optimize both the metrics (value and energy). Optimizing of energy of large scale HPC data centers is of paramount importance as there is a huge concern about the energy required to operate such systems [112]. The reports indicate the energy consumption of data centers to be between 1.1% and 1.5% of the worldwide electricity consumption [70]. Thus, both the value and energy consumption need to be optimized during resource allocation process.

Previous researchers have introduced notion of values (economic or otherwise) of the jobs to define their importance level [66]. In overload situations where demand for available resources is higher than the supply, such a notion facilitates in deciding to hold the low value jobs for late allocation and allocating limited resources to the high value jobs. The value of a job can change over time to reflect the impact of the computation over the business processes, which adds complexity to the allocation process.

Existing dynamic resource allocation approaches allocate dynamically arriving jobs to the platform resources by employing light-weight heuristics that can find an allocation quickly. There have also been efforts to utilize design-time profiled results to facilitate efficient resource allocation and reduce the computations at run-time [125]. These efforts seem promising to design job-specific-clouds, where the clients (or customers) and their jobs to be submitted for execution are pre-defined, which can be realized from the historical data. However, they optimize only for value. Further, existing approaches optimizing for both value and energy cannot be applied to dependent tasks. Since an HPC job may contain a set of dependent tasks, there

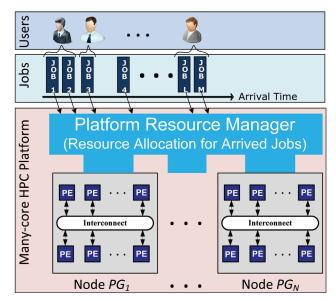
is a need to devise resource allocation approaches to be applied on dependent tasks while optimizing both value and energy.

#### 7.1 System Model and Problem Formulation

Figure 7.1 shows our target system model, which is based on typical industrial HPC scenario. The system contains a *many-core HPC platform* that executes a set of *jobs* submitted by various *users* at different moments of time. The jobs are submitted to the *platform resource manager* that allocates resources to them. This section provides a brief overview of the platform and workload model along with the problem formulation.

#### 7.1.1 Many-Core HPC Platform Model

The HPC platform HP contains a set of nodes  $(PG_1, \ldots, PG_N)$ , where each node (server) contains a set of homogeneous cores, referred to as processing elements (PEs), as shown in the bottom part of Figure 7.1. Similar to a typical data center, each node represents a physical server. A node n is represented as a set of cores  $C_n$ , which communicate via an interconnect. Each core is assumed to support DVFS (as briefly described in Chapter 3) and thus its voltage and



**Figure 7.1** System model adopted in this chapter. A cloud data center containing different nodes (servers) with dedicated cores (PEs) to execute jobs submitted by multiple users.

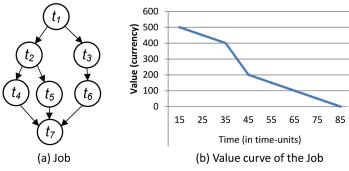
frequency can be independently adjusted in order to achieve a balance between energy consumption and job execution time. A *platform resource manager* controls access of platform resources and coordinates the execution of jobs submitted by the users, which facilitates efficient management of resources and incoming requests.

#### 7.1.2 Job Model

Each job j in the HPC workload is modelled as a directed graph TG = (T, E), where T is the set of tasks of the job and E is the set of directed edges representing dependencies amongst the tasks. Figure 7.2(a) shows an example job that contains 7 tasks  $(t_1, \ldots, t_7)$  connected by a set of edges. Each task  $t \in T$  is associated with its execution time (*ExecTime*, measured as worst-case execution time (WCET)), when allocated on a core operating at a particular voltage level. Such information can be obtained from previous executions of the tasks in the job from historical data. Each edge  $e \in E$  represents data that is communicated between the dependent tasks. A job j is also associated with its arrival time  $AT_j$ .

#### 7.1.3 Value Curve of a Job

For each job j, the value curve  $VC_j$  is a function of the value of the job to the user depending on the completion time of the job [66]. The value curve is usually a monotonically-decreasing function and trends towards zero with the increasing completion time, as shown in Figure 7.2(b). We assume a value curve is given for each job, as this reflects its business importance as assessed by the end user (i.e., domain specific economic model). The description of the economic model is orthogonal to our approach and out of scope of this chapter.



**Figure 7.2** An example job model and its value curve.

Each job is considered to have a soft deadline [28]. This implies that the violation of deadline does not make the computation irrelevant, but reduces its value for the user [34, 62, 66]. The reduction in value due to delay can be determined by observing the value in the value curve at the delayed completion time. Deadlines missed by large margins may result in zero value and thus the computation becomes useless for the user. Further, the energy spent on such computation can be considered as wasted. Therefore, the job request should be rejected if no (zero) value can be obtained by executing it.

#### 7.1.4 Energy Consumption of a Job

The total energy consumption  $(E_{total})$  of a job is computed as the sum of dynamic and static energy as follows.

$$E_{total} = E_{dynamic} + E_{static} \tag{7.1}$$

The dynamic energy consumption for all the tasks in the job is estimated from Equation (7.2).

$$E_{dynamic} = \sum_{\forall t \in T} (ExecTime[t] \to c_v) \cdot (pow \to c_v)]$$
(7.2)

where  $ExecTime[t] \rightarrow c_v$  and  $pow \rightarrow c_v$  are the execution time of task t mapped on core c operating at voltage v, and respective power consumption, respectively. The ExecTime measures are provided in the job model. It is assumed that the power consumption at different operating voltages is known in advance and taken from chip manufacturer's data sheet.

The  $E_{static}$  for each core is computed as the product of overall execution time of the job and static power consumption of the used cores. For p used cores, total static energy is computed as  $p \cdot E_{static}$ , and unused cores are considered as power gated so that they do not contribute to the overall energy consumption.

#### 7.1.5 Problem Formulation

In an HPC system (e.g., Figure 7.1), jobs  $(j_1, \ldots, j_M)$  arriving at different moments of time submitted by various users need to be efficiently allocated on the resources (cores) of the platform nodes  $(PG_1, \ldots, PG_N)$ . The resource allocation problem targeted in this paper is to jointly optimize value and energy while servicing arrived jobs. It is assumed that the tasks of a job are allocated to only one node (server) in order to avoid huge communication delay between different nodes. To summarize, the targeted problem considers the following set of input, constraints and objective.

- Input: Workload, i.e., Job set (j<sub>1</sub>,..., j<sub>M</sub>), Value curve of each job VC<sub>j</sub>, Arrival time of each job AT<sub>j</sub> (j ∈ 1,..., M), Cores of the HPC platform nodes (PG<sub>1</sub>,..., PG<sub>N</sub>), Voltage levels (v<sub>1</sub>,..., v<sub>l</sub>) supported by each core.
- **Constraints**: Limited resources (cores) on each node of *HP*.
- **Objective**: Maximize overall value  $Val_{total}$  and minimize energy consumption  $E_{total}$ .

For an arrived job, the allocation process followed by the global resource manager needs to identify the node to execute the job, tasks to cores allocation inside the node, and the voltage/frequency levels of the cores executing tasks of the job. We assume negligible time for switching between voltage/frequency levels of a core as it is in the order of nanoseconds while tasks execution is in the order of minutes or hours [49]. Since there are several possible allocations (tasks to cores assignment) for a job and several voltage scaling (VS) options for each allocation, exploring the complete design space to identify the optimal design in terms of value and energy might not be feasible within acceptable time. Therefore, only efficient allocations and appropriate VS options need to be evaluated. Further, for dependent tasks, applying VS on a core is rather challenging as one needs to capture the VS effect on the execution of dependent tasks allocated on other cores.

## 7.2 The Solution

This section describes solutions in order to address the aforementioned problem. In order to allocate platform cores to the incoming jobs at run-time, the platform resource manager is invoked to find allocations. The manager follows profiling or non-profiling based approach, as shown in Figure 7.3. The details of these approaches are as follows.

#### 7.2.1 Profiling Based Approach (PBA)

This approach uses design-time profiling results of the jobs in the historical data to perform run-time resource allocation for the incoming jobs, as shown

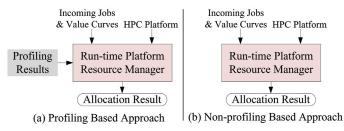


Figure 7.3 Profiling and non-profiling based approaches.

in Figure 7.3(a). For each job, the profiling process identifies the allocation and voltage/frequency levels leading to optimized response time (determines value) and energy consumption when utilizing different amount of computing power in terms of number of cores. The response time is calculated as the difference between the end and start time of the job execution after allocating resources to it and should be minimized to optimize value. To jointly optimize value and energy, we consider to minimize the product of response time and energy consumption. At different number of cores, the allocation and voltage/frequency levels leading to minimum product value are identified by employing a genetic algorithm (GA) based evaluation, similarly as in [117]. The number of cores is varied from one to the number of tasks in the job. Such variation can exploit all the potential parallelism present in the job as each task can occupy only one core. For each job, the allocation, voltage/frequency levels, value corresponding to the response time and energy consumption at different number of cores are stored as the profiling results.

To perform resource allocation by using the profiling results, the manager follows Algorithm 7.1. The algorithm takes profiling results of the jobs from the storage along with their value curves and arrival times, and the HPC Platform *HP* as input and identifies the value and energy optimizing allocation for each job based on the number of available cores at different nodes in the platform. The algorithm checks mainly for two events as follows: 1) *any already allocated job(s) finish execution* to update the platform resources (lines 1–3), and 2) *any job(s) arrive into the platform* to put into a job queue (lines 4–6). If any of the two events or both of them occurs, the algorithm tries to perform resource allocation for the queues job(s) having non-zero values (lines 7–17).

To perform resource allocation for all valuable queued jobs (i.e., jobs having positive values), all of them (count = 0 to JobQueue.size(), line 8)are tried to be allocated on the platform resources as along as any core is available. It is ensured that a queued job having zero value at the allocation time is dropped from the queue as no value can be made out of it. The allocation process continues until all the arrived jobs are allocated or dropped due to having zero value while waiting in the job queue. First, bids (in terms of number of available cores) from different platform nodes are collected, then the maximum bid (maxBid) and the corresponding node is selected (line 9). Choosing such a node to use its cores helps to achieve better load balancing amongst nodes and thus better resource utilization. In case more than one nodes have the same amount of bid, any of them is chosen. If the estimate of maxBid is greater than zero (maxBid > 0, line 10), i.e., at least one core is available in the platform, the value/energy estimates of jobs utilizing maxBid cores are computed and the job leading to maximum value per energy consumption (maxValuePerEnergyJob) is selected to

#### Algorithm 7.1 Profiling Based Resource Allocation Input: Incoming Jobs with arrival times, Jobs' profiling results and value curves, HPC Platform HP. Output: Resource Allocation for Incoming Jobs. if allocated\_job(s) finish execution then 1 Update platform resources; 2 3 end 4 **if** *job(s) arrive* **then** Put the *job(s)* in *JobQueue*; 5 6 end if JobQueue contains job(s) having positive values then 7 **for** count = 0 to JobQueue.size() **do** 8 Collect *bids* from all nodes and select *maxBid*; 9 10 if maxBid > 0 then Compute value/energy estimates of unscheduled jobs when 11 utilizing maxBid cores: Select maxValuePerEnergyJob and its value, energy, 12 allocation, and voltage/frequency levels from profiling results: Schedule maxValuePerEnergyJob on node having 13 maxBid cores by following the allocation to perform execution at *voltage/frequency levels*; Update platform resources; 14 15 end 16 end 17 end

be scheduled to the node having maxBid cores by following the allocation and voltage/frequency levels leading to the optimized value and energy. The computation of value/energy for each job considers its value at the allocation time and the exact number of cores to be used by the job computed as minimum between maxBid and the number of cores to be used to achieve maximum value/energy. The platform resources are updated after scheduling each job to have up to date resources' availability information for the next allocation instance. This helps to achieve an accurate and efficient allocation. Similar process is repeated for all the arrived jobs.

For each job, this approach selects (from the profiling results) allocation and voltage/frequency levels leading to maximum value/energy, and thus both the value and energy consumption are optimized.

#### 7.2.2 Non-profiling Based Approach (NBA)

The NBA approach does not use profiling results as no historical pattern of jobs is available to perform advance profiling. Rather, all the computations

are performed at run-time. This approach is suitable to the scenarios when the jobs to be executed are unknown in advance, i.e., no historical pattern of jobs is available.

The steps followed by the NBA are similar to PBA and sketched in Algorithm 7.2. Here, if maxBid is greater than zero (maxBid > 0), the following two main steps are employed: *i*) Compute *values* of unscheduled jobs by finding allocations on maxBid cores (line 6), and *ii*) Identify voltage/frequency levels of used cores to execute allocated tasks to maximize value over energy (line 8), which are described subsequently.

In step *i*), firstly, an appropriate allocation for each job is identified by allocating on maxBid cores. The allocation considers the exact number of cores to be used, which is the minimum between maxBid cores and the number of cores equivalent to the number of tasks in the job. The exact number of cores could be higher than that of PBA as no profiling information is available to identify it exploiting the maximum parallelism. To find an efficient allocation, we try to balance load across the used cores. Every task of the job is allocated to a core such that the processing load is balanced over the cores. In case the number of tasks in the job is higher than the number of cores, the approach allocates highly communicating tasks on the same core to reduce the

Algorithm 7.2 Non-profiling Based Resource Allocation						
Input: Incoming Jobs with arrival times, Value curves of Jobs,						
HPC Platform $HP$ .						
Output: Resource Allocation for Incoming Jobs.						
1 Steps 1 to 6 of Algorithm 7.1;						
2 if JobQueue contains job(s) having positive values then						
3	<b>for</b> count = 0 to JobQueue.size() <b>do</b>					
4	Collect <i>bids</i> from all nodes and select <i>maxBid</i> ;					
5	if $maxBid > 0$ then					
6	Compute <i>values</i> of unscheduled jobs by finding allocations on					
	maxBid cores;					
7	Select maxValuableJob, its allocation and respective					
	value;					
8	Identify voltage/frequency levels of used cores in the					
	allocation to execute allocated tasks to optimize value and					
	energy;					
9	Schedule maxValuableJob on node having maxBid cores					
	by following the <i>allocation</i> to perform execution at found					
	voltage/frequency levels;					
10	Update platform resources;					
11	end					
12	end					
13 end						

communication overhead. These considerations can lead to minimal response time and thus completion time of the job, resulting in maximum value. After finding the allocation, the value is computed as the value in the corresponding value curve at the completion time by taking the arrival time into account. Similarly, value achieved by each job is computed.

From all the jobs, the one leading to the maximum value, i.e., maxValuableJob, corresponding *allocation* and *value* is selected (line 7). Then, voltage/frequency levels are identified in step *ii*) as described subsequently.

Step *ii*) follows Algorithm 7.3, which takes the set of voltage scaling (VS) levels V available for cores as input and identifies the VS levels to be applied on cores to execute allocated tasks. For each task t, available VS levels are applied, and response time and value of the job at its completion is computed. From here onwards, applying voltage scaling on a task implies applying voltage scaling on the allocated core for the task. Similarly, VS level of a task implies VS level of the allocated core to execute the task. The value at completion is estimated by looking into the corresponding value curve while taking the arrival time of the job into account. If an applied VS on a task is valuable ( $value_{job_completition} > 0$ ), then total energy consumption of the job is calculated from Equation (7.1). Next, value at per unit of energy

Algorithm 7.3 Voltage/frequency Identification					
Input: $V = \{v_i   \forall i \in [1, \cdots, n]\}.$					
Output: VS levels of tasks.					
1 repeat					
2	for each task t whose VS level is not fixed do				
3	for each VS level $v_i$ do				
4	Apply VS $v_i$ on t, and compute $response\_time$				
5	and $value_{job\_completition}$ ;				
6	if $value_{job\_completition} > 0$ then				
7	Calculate total energy consumption $E_{total}$				
8	(by Equation 7.1) when applying $v_i$ on $t$ ;				
9	$ValPerUnitEnerg = \frac{value_{job.completition}}{E_{total}};$				
10	end				
11	end				
12	end				
13	Find task $t_f \& VS$ level $v_f$ corresponding to maximum				
	ValPerUnitEnerg;				
14	Fix voltage of $t_f$ to $v_f$ ;				
15 until VS levels of all tasks are not fixed;					

consumption (ValPerUnitEnerg) is computed. Thereafter, the task and its VS level corresponding to maximum ValPerUnitEnerg is found to fix the voltage level to execute the task. The same process is repeated to find VS levels of other tasks. Once voltage/frequency levels are identified, the maxValuableJob is scheduled on the node having maxBid cores based on the *allocation* to perform execution at the identified voltage/frequency levels (Algorithm 7.2).

#### 7.3 Evaluations

The proposed value and energy optimizing resource allocation approaches have been implemented in a C++ prototype and integrated with a SystemC functional simulator. As a workload, job models from historical data of an industrial HPC system at High Performance Computing Center Stuttgart (HLRS) are considered. The jobs in the workload have varying arrival time. It is considered that higher numbers of jobs arrive in peak times as compared to off-peak times. To sufficiently stress the platform, we consider all the jobs arriving over a day, i.e., 24-hour period. Each job contains a set of tasks having predefined connections (edges) amongst them that determines dependencies. For each task, the worst-case execution time (WCET) is known a priori and specified in the job model. The number of tasks in the jobs varies from 5 to 10. Further, it is assumed that the value curve of each job is given.

To evaluate our approaches under different load conditions, we conducted experiments with varied arrival rates of jobs while keeping higher number of arrivals during peak times over off-peak times. We have considered low, moderate and high arrival rates, where jobs arrive in the orders of a few seconds, dozens of seconds and minutes, respectively. It is assured that the total number of jobs for different arrival rates remains the same as the number of jobs considered for 24 hours.

To evaluate our approaches for different number of available servers (nodes), varying number of nodes are considered in the HPC platform. Further, the number of cores at each node is also varied to evaluate the approaches for assorted chip manufacturing technologies, where different number of cores can be integrated within a physical chip. The number of cores is varied such that it covers a broad spectrum of technologies including advanced servers to be available in future. The platform cores are assumed as the cores of Intel Core M processor, which supports 6 voltage/frequency levels of operation. However, any other type of core and higher number of voltage/frequency levels can be considered.

The main evaluated performance metrics are value and energy consumption, which are overall value achieved by executing the arrived jobs and energy consumed by the platform cores to execute the jobs, respectively. We also evaluate the percentage of rejected jobs that are removed from the job queue as their value becomes zero before the resources become available to allocate them. The rejected jobs also include jobs achieving zero value after their execution, which can be prevented by employing proper admission control and schedulability analysis.

#### 7.3.1 Experimental Baselines

There are algorithms reported in the literature that apply DVFS to execute jobs. However, most of them optimize either only for [141] or energy [124], and both value and energy optimizing approaches do not consider jobs containing dependent tasks [66].

We compare results obtained from our approaches (PBA and NBA) to those of [141] and [124]. These approaches are considered for comparison as they can be applied to jobs containing dependent tasks and DVFS can be applied. In [141], the optimization is performed to optimize only value, i.e., no DVFS is applied, and the cores are assumed to operate at the highest supported voltage level. This approach chooses the maximum value job first to optimize the overall value and has been referred to as *ValOpt*. It helps to recognize energy savings by all the approaches applying DVFS. To employ this approach, the voltage/frequency identification step (line 8, in Algorithm 7.2) has been removed.

The approach of [124] identifies voltage/frequency levels of cores to execute the tasks scheduled on them in order to optimize only energy consumption. Therefore, it has been extended to optimize both the value and energy for a fair comparison. To employ this approach, the greedy algorithm of [124] is called for voltage/frequency identification in Algorithm 7.2 (line 8). In this algorithm, all the tasks scheduled on a core execute on a fixed identified voltage/frequency level, referred to as fixing cores power states (FCPS), as shown in example Figure 7.4. The voltage/frequency identification follows a greedy heuristic, where voltages of cores are fixed one by one during consecutive iterations. When employing voltage/frequency identification of [124], the approach is referred to as NBA-FCPS. Our approach identifies voltage/frequency levels of tasks in the similar manner, where tasks scheduled on a core can be executed on different voltages, referred to as fixing tasks power states (FTPS), as shown in example Figure 7.4. In this case, our NBA approach has been referred to as NBA-FTPS. It should also be noted that the run-time computation overhead of NBA approach has been considered to capture accurate achieved value after the job completion.

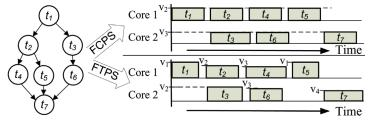


Figure 7.4 Voltage/frequency identification by FCPS and FTPS.

#### 7.3.2 Value and Energy Consumption at Different Arrival Rates

Figure 7.5 shows the overall value and energy consumption when various approaches are employed for different arrival rates of jobs. A high arrival rate indicates that the jobs arrive quite frequently, whereas less frequently in low arrival rate. The value and energy estimates are normalized with respect to (w.r.t.) the value and energy by ValOpt approach at high arrival rate. The shown results have been computed for 3 nodes, where each node contains 8 cores. A couple of observations can be made from the figure. *1*) The value obtained by all the approaches increases from high to low arrival rates as more jobs are processed before their value becomes zero due to late availability of cores. *2*) The value obtained by PBA approach is always higher than that of other approaches due to joint optimization effect. On an average, PBA achieves 5.6% higher value than that of ValOpt. However, the joint optimization also leads to higher energy consumption when jobs arrival rate is not high. For the sake of both value and energy optimization, PBA is recommended to be employed.

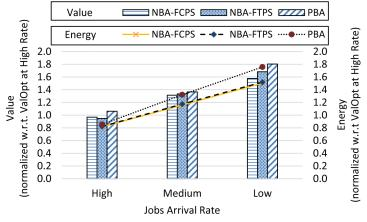


Figure 7.5 Value and energy at different arrival rates.

*3)* The energy consumption by NBA-FCTS and NB-FTPS is close to each other and lower than that of ValOpt. On an average, NBA-FCTS and PBA reduce energy consumption by 15.8% and 5.8%, respectively, when compared to ValOpt. Therefore, for the sake of both value and energy optimization, PBA is recommended to be employed.

#### 7.3.3 Value and Energy Consumption with Varying Number of Nodes

Figure 7.6 shows the influence of the number of nodes (servers) on the overall value and energy consumption. At each node, a total of 8 cores are considered. The shown results are for high arrival rate of the jobs. The value and energy results are normalized w.r.t. the value and energy by ValOpt approach at 2 nodes. It can be observed that the overall value by all the approaches increases with the number of nodes due to increased processing capability leading to completion of higher number of jobs before their value becomes zero. It can also be observed that PBA achieves higher overall value than other approaches. Further, on an average, PBA performs better than other approaches if both the value and energy metrics are jointly evaluated as value divided by energy.

#### 7.3.4 Value and Energy Consumption with Varying Number of Cores in Each Node

Figure 7.7 shows the overall value and energy consumption when number of cores at each node are varied for a total of 3 considered nodes. The jobs arriving at high rate are considered. The value and energy results are normalized w.r.t.

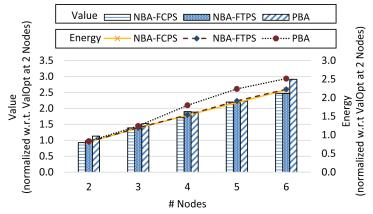


Figure 7.6 Value and energy with varying number of nodes.

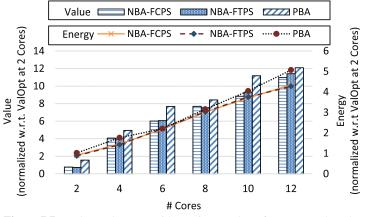


Figure 7.7 Value and energy with varying number of cores at each node.

the value and energy by ValOpt approach at 2 cores. A couple of observations can be made from the figure. First, the value by all the approaches increases with the number of cores due to increased processing capability leading to completion of higher number of jobs before their value becomes zero. Second, PBA achieves higher overall value than other approaches and better results when both the value and energy need to be considered. Third, in case profiling of jobs is not possible, i.e., PBA cannot be applied, NBA-FTPS can be employed to achieve a better trade-off between value and energy over other approaches.

#### 7.3.5 Percentage of Rejected Jobs

Table 7.1 shows the rejected jobs (%) at different arrival rates when various approaches are employed. The average over different arrival rates is also shown for all the approaches. The tabulated results have been computed by considering 3 nodes, where each node contains 8 cores. It can be observed that, on an average, our proposed approaches NBA-FTPS and PBA reject lesser number of jobs as compared to baseline approaches. The PBA has the lowest rejection of jobs as each job is allocated on the exact number of cores

Table 7.1	Percentage	e of rejected jot	os at different ai	rrival rates
	ValOpt	NBA-FCPS	NBA-FTPS	PBA
High	49.0%	49.4%	48.8%	46.8%
Medium	29.2%	30.8%	30.0%	22.0%
Low	13.0%	12.8%	12.2%	00.0%
Average	30.4%	31.0%	30.3%	22.9%

exploiting all the potential parallelism with the help of design-time profiled results. This result in cores availability for higher number of jobs before their value become zero and thus lowers rejections. It should be noted that rejection rate by PBA for low arrival rate is not always zero and varies with number of cores/nodes.

## 7.4 Related Works

The dynamic resource allocation process usually employs a heuristic following some fundamental optimization procedure (e.g., incremental dynamic allocation) to identify an efficient allocation for each job at run-time. Several heuristics have been proposed to accomplish this aim [126]. These heuristics optimize one or several performance metrics, e.g., response time and energy consumption. In overload situation, these heuristics can lead to starvation, missed deadlines, and reduced throughput. Further, these heuristics do not take into account any notion of values of jobs to users and thus they do not optimize the overall value achieved by executing different jobs.

Market-inspired resource allocation heuristics are proven to provide promising results in the overload situation that is normally encountered in HPC system [156]. The heuristics employ notion of values of jobs, where values represent importance levels. Some researchers assume fixed value of a job [141], whereas others consider values that can change with time, described with so-called value curve of the job [25, 66]. In such curve, the value of a job normally decreases with computation time and reflects the importance level over the business process.

Market-inspired heuristics allocate jobs in several ways. For example, the highest value job is chosen first [141]. This approach might lead to small amount of available resources if a high value job requires a large amount of resources. To overcome above problem, the job having maximum value density can be chosen first [79], where the value density is computed as value divided by the amount of required computational resources Another heuristic to choose the job having minimum remaining value first is also proposed [24]. The remaining value is calculated as the area under the value curve from the current time to the time when its value is zero. These heuristics try to optimize overall value, but they do not consider energy consumption optimization. Further, they do not consider DVFS capable cores, which provide opportunities to reduce energy consumption.

Energy optimization approaches for HPC data centers have focused mainly on virtual machines (VMs) consolidation and DVFS. In consolidation, VMs with low utilization are placed together on a single host so that other used hosts can be freed to shut them down [13, 132, 148]. DVFS based approaches have

been explored to reduce energy consumption is several areas, e.g., clusters [114, 149], web servers [142] and HPC data centers [28]. The approaches for HPC data centers (e.g., [28]) do not consider jobs containing dependent tasks. For other application domains, DVFS techniques for dependent tasks are explored (e.g., [124]), but optimization is not performed for value.

Some heuristics considering DVFS and optimizing both the value and energy consumption are reported in [66]. However, they consider independent tasks or jobs containing independent tasks. There are some additional multicriteria optimization approaches, but they perform static resource allocation [50, 105]. Further, in dynamic resource allocation process, they do not use design-time profiling results, which can provide optimized value and energy. In contrast, the reported profiling and non-profiling based dynamic resource allocation approaches in this chapter consider jobs containing dependent tasks and jointly optimizes for both value and energy while applying DVFS.

#### 7.5 Summary

This chapter proposed value and energy optimizing resource allocation approaches for HPC data centers. It has been shown that the approaches combine identification of efficient allocation and appropriate voltage/frequency levels to jointly optimize value and energy consumption. Whilst existing approaches focus on methods like server consolidation and DVFS, they do not consider jobs containing dependent tasks. It has been shown that the proposed approach is able to significantly reduce energy consumption and improve value while applying DVFS for jobs containing dependent tasks.