## Four Element Modified Rectangular Slotted Antenna for Wireless Application

Sanjay Chouhan<sup>1</sup>, Khelta Ram Jadhaw<sup>1</sup>, Ganesh Mukati<sup>1</sup>, Kishor Kumbhare<sup>1</sup>, \*Jitendra Yadav<sup>2</sup>, Santosh Kumar Kurre<sup>2</sup>

<sup>1</sup>Dept. of ECE, Jawaharlal Institute of Technology, Borawan

<sup>2</sup>Department of Mechanical Engineering, School of Engineering, University of Petroleum and Energy Studies, Bidholi, Dehradun-248007, India.

Author Emails

\*Corresponding author: jyadav@ddn.upes.ac.in

#### Abstract

The creation of low-cost, low-profile, light-weight antennas that can sustain good performance across a broad spectrum of frequencies is now necessary due to the advancement of communication systems. A four-element, slotted, modified, compact MIMO antenna is suggested. The suggested patch antenna is created using the optimal Envelop correlation coefficient and tested using the CST microwave studio software. Quarter wave feed line and slot lessen the impact of mutual coupling between radiating elements. The size of single antenna is 24 x 27 mm<sup>2</sup>. The obtained isolation is more than 20 dB in proposed band. The bandwidth of proposed antenna is 3.7 GHz which is ranges from 10.0 to 13.8 GHz. The proposed antenna has a directivity of 6.12 dBi, a gain of 4.23 dBi, and an ECC. **Keywords:** MIMO, Antenna Design, Bandwidth, directivity, surface current distribution

### **1.INTRODUCTION**

In recent years, there has been an increase in demand for additional services and features for mobile equipment. [1-3]. A larger data rate is required for these new functions and services to operate effectively. GPS, Wi-Fi, Bluetooth, infrared, and other features are now commonplace in mobile devices. To transmit and receive signals, all of these applications require an antenna. The antenna's isotropic radiation, improved radiation efficiency, compact design, efficient impedance matching to receive and transmit paths, and ease of construction are required for optimum antenna system performance. A correct antenna design should be taken into account because a change in any physical parameter [4-7] may have an effect on the antenna's effectiveness and bandwidth.

The utilization of multiple antenna systems using MIMO [8-12] technology to transmit the same power utilizing. The interest in antennas at the transmitter and receiver has increased recently because it increases channel capacity without consuming more bandwidth or power. The MIMO technology has some challenges like isolation amongst ports [13-16]. The good isolation is achieved by some techniques like parasitic elements between the radiators, metamaterials, isolating networks, SSR resonators, orthogonal polarization techniques etc. [17-22].One can find several applications wherein proposed research work [23-29] may be implemented. In the present work, we propose a multi-input multi-output (MIMO) antenna operating at 12.1 GHz..The antenna system's component antennas are placed close to one another [30-37].

### 2.ANTENNA DESIGN

**Design Parameters-** A single patch's design parameter is calculated. On a FR-4 substrate, a patch antenna operating at 12.1 GHz is currently being developed. The FR-4 substrate is 1.524 mm tall with a dielectric constant of 4.3. Width and length of patch antenna can be calculated by the equations 1 to equation 4.

#### For Width B

From equation (1),

#### For Length,

Effective dielectric constant from equation (2),

The additional length derived from equation

$$\Delta \mathbf{L} = \mathbf{0.412} \frac{(\epsilon_{\text{reff}} + .3)(\frac{B}{h} + 0.264)}{(\epsilon_{\text{reff}} - .258)(\frac{B}{h} + 0.8)} \dots \dots \dots \dots \dots (3)$$

Now, the equation (4) can be used to determine the patch antenna's effective length.

$$\mathbf{L}_{eff} = \frac{c}{2f_r \sqrt{\epsilon_r}} - \mathbf{2} \times \Delta \mathbf{L}....(4)$$

The geometry of the suggested MIMO antenna system is shown in Figure 1(a) and (b). The antenna system is made up of four radiating elements that are printed on a shared FR4 substrate that is 1.524 mm thick and 24 x 27 mm<sup>2</sup> in size. The substrate has a dielectric constant of 4.3. The radiator is a rectangular patch, and A 50 micro strip line separately feeds each radiator. The antenna is 96 x 27 mm<sup>2</sup> in total. Table 1 listed the optimized data of antenna.

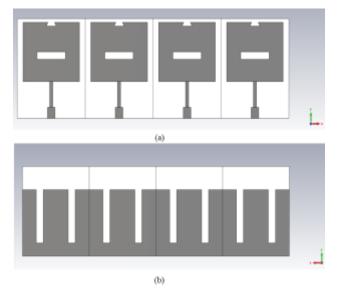


Figure 1. (a) Front view of antenna (b) Back view of antenna

Parameter	Description	Size in mm	Material
Sw	Substrate width	24	FR-4 (Dielectric cont. 4.3)
Sl	Substrate Length	27	FR-4 (Dielectric cont. 4.3)
Sh	Substrate height	1.524	FR-4 (Dielectric cont. 4.3)
Gw	Ground Width	24	PEC (Copper)
Gl	Ground Length	20	PEC (Copper)
Gh	Ground Height	0.07	PEC (Copper)
Pw	Patch Width	20	PEC (Copper)
Pl	Patch Length	16	PEC (Copper)
Ph	Patch height	0.07	PEC (Copper)
Slot width	-pw/4 to pw/4	10	Nickle
Slot height		2	Nickle
Fw1	Upper Feed width	1.1	PEC (Copper)
Fl1	Upper Feed length	7	PEC (Copper)
Fw	Bottom Feed width	2.3	PEC (Copper)
Fl	Bottom Feed length	3	PEC (Copper)

Table 1: Optimized dimensions of suggested MIMO an	tenna
--	-------

### **3.RESULT AND DISCUSSION**

Software called CST MICROWAVE STUDIO is used to simulate a four-element MIMO antenna. At resonance frequency 12.1 GHz, the simulated values of S-parameters and bandwidth are got and isolated. The results of simple rectangular patch antenna shows in figure 2 which resonate at 12.1 GHz and return loss of -49 dB and In the whole frequency range, isolation The result of same antenna with only S11 parameter and isolation coefficient is discussed separately.

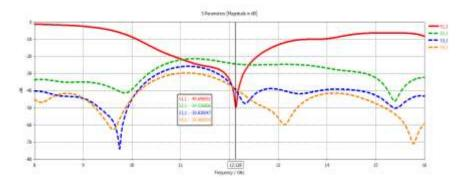


Figure 2: S-parameter MIMO antenna

The suggested basic rectangular microstrip patch antenna's bandwidth graph is shown in figure 3, along with antennas with parasitic and slotted ground. The proposed simple antenna is obtained bandwidth of 3.7 GHz.

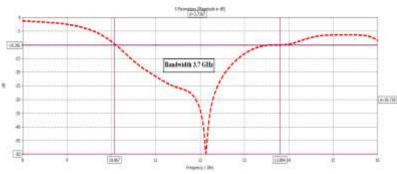


Figure 3: Bandwidth of proposed MIMO antenna

At 12.1 GHz resonant frequency, the far-field radiation patterns of a 4-port MIMO antenna are measured. E- and H-modules can be used to define the effects of a simulated distant field on four-element MIMO E- and H-planes. According to figures 4 to 7, the proposed antenna's directivity is 6.12 dBi and its gain is 4.23 dBi. The envelope correlation coefficient "" in a MIMO antenna system illustrates the impact of various radio frequency signal propagation channels that disperse the antenna components. The envelope correlation coefficient calculates the correlation between the radiation patterns of MIMO receiving antenna pairs (ECC). Its values vary from 0 to 1, with 0 signifying no connection and 1 signifying complete correlation of the radiation patterns. The graphic clearly shows that the suggested structure's ECC is below 0.008. Here, the dispersal of surface current at the antenna system patch is predetermined. An analytical picture of the amount and direction of current flow in the antenna is provided by surface current. Additionally, it is the current direction of current flow. One port is activated, while the remaining ports are turned off by 50, to detect the impact of surface current distribution on the antenna.

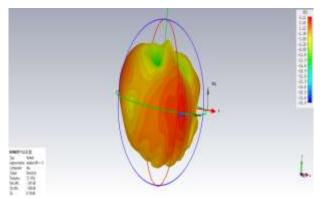


Figure 4: Directivity of antenna

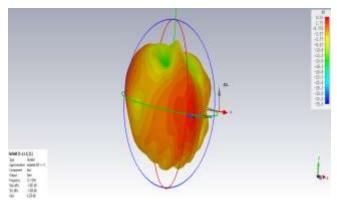
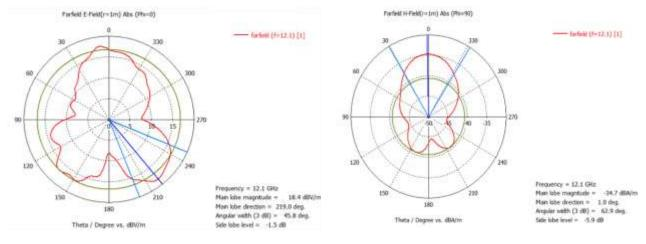
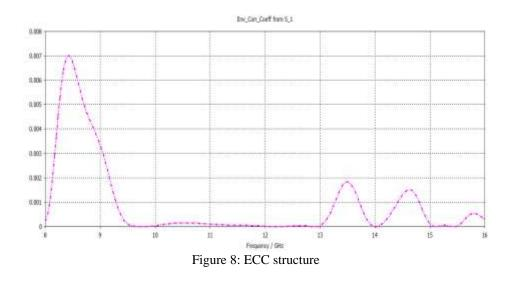


Figure 5: Gain of antenna









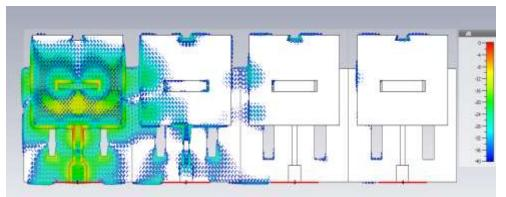


Figure 9: Surface current distribution of antenna when port 1 excited.

# **4.CONCLUSIONS**

For wireless communication at 12.1 GHz, a small four-element single-band MIMO antenna with modified rectangular geometry is presented. Through the use of slotted arrangements and modified ground, the influence of conjoint coupling between radiating elements is lessened. The frequency bands have minimal ECC and encompass the range of 10-13.7 GHz. The suggested antenna is 96 x 27 mm2 in total. The results also showed that this antenna operates efficiently over its whole operational bandwidth. The obtained isolation between radiating elements is greater than 20 dB At 12.1 GHz, the obtained gains were more than 4 dBi for each antenna. ECC is measured at very low resonance frequencies. This design strategy offers a wideband antenna solution with good antenna properties. The isolation between ports is increased by the slots in patches.

#### **REFERENCES:**

- 1. Saqer Al Ja'afreh, Yi Huang, Lei Xing "Low profile and wideband planar inverted-F antenna with polarisation and pattern diversities" IET Microw. Antennas Propag., 2016, Vol. 10, Iss. 2, pp. 152–161
- Saber Soltani, Parisa Lotfi, and Ross D. Murch, "A Port and Frequency Reconfigurable MIMO Slot Antenna for WLAN Applications" IEEE TRANSACTIONS ON ANTENNAS AND PROPAGATION, VOL. 64, NO. 4, APRIL 2016
- Anitha Ramachandran, and Vasudevan Kesavath, "A Four-Port MIMO Antenna Using Concentric Square-Ring Patches Loaded With CSRR for High Isolation" IEEE ANTENNAS AND WIRELESS PROPAGATION LETTERS, VOL. 15, 2016
- 4. Syeda Irum Jafri, Rashid Saleem, Muhammad Farhan Shafique, Anthony Keith Brown, "Compact reconfigurable multiple-inputmultiple-output antenna for ultra wideband applications" IET Microw. Antennas Propag., 2016, Vol. 10, Iss. 4, pp. 413–419
- 5. Beegum S. Femina and Sanjeev K. Mishra "Compact WLAN Band-notched Printed Ultrawideband MIMO Antenna with Polarization Diversity" Progress In Electromagnetics Research C, Vol. 61, 149–159, 2016
- 6. Gunjan Srivastava and Akhilesh Mohan, "Compact MIMO Slot Antenna for UWB Applications" IEEE ANTENNAS AND WIRELESS PROPAGATION LETTERS, VOL. 15, 2016
- J. Malik, D. Nagpal and M.V. Kartikeyan, "MIMO antenna with omnidirectional pattern Diversity" ELECTRONICS LETTERS 21st January 2016 Vol. 52 No. 2 pp. 102–104
- Aswathy K. Sarma, Henridass Arun, Malathi Kanagasabai, Sangeetha Velan, Chinnambeti Raviteja, M. Gulam Nabi Alsath "Polarisation diverse multiple input-multiple output antenna with enhanced isolation" IET Microwaves, Antennas & Propagation
- 9. Jing-Yi Zhang, Fan Zhang, Wen-Peng Tian and Yong-Lun Luo, "ACS-fed UWB-MIMO antenna with shared Radiator" ELECTRONICS LETTERS 20th August 2015 Vol. 51 No. 17 pp. 1301–1302
- 10. Shrivishal TripaAkhilesh Mohan and Sandeep Yadav, "A Compact Koch Fractal UWB MIMO Antenna With WLAN Band-Rejection" IEEE Antennas And Wireless Propagation Letters, Vol. 14, 2015
- 11. Sultan Shoaib, Imran Shoaib, Nosherwan Shoaib, Xiaodong Chen and C.G. Parini, "A 4x4 MIMO Antenna System for Mobile Tablets" The 8th European Conference on Antennas and Propagation (EuCAP 2014)
- Jamal Nasir, Mohd Haizal Jamaluddin, Mohsen Khalily, Muhamad Ramlee Kamarudin, Irfan Ullah, "Design of an MIMO Dielectric Resonator Antenna for 4G Applications" Wireless Pers Communication (2016) 88:525– 536
- Han Wang, Longsheng Liu, Zhijun Zhang, YueLi, Member and Zhenghe Feng, "Ultra Compact Three-Port MIMO Antenna With High Isolation and Directional Radiation Patterns" IEEE ANTENNAS AND WIRELESS PROPAGATION LETTERS, VOL. 13, 2014
- Jie Lu, Zhenqi Kuai, Xiaowei Zhu, and Nianzu Zhang, "A High-Isolation Dual-Polarization Microstrip Patch Antenna With Quasi-Cross-Shaped Coupling Slot" IEEE Transactions On Antennas And Propagation, Vol. 59, No. 7, July 2011
- 15. H. Li, J. Xiong, Z. Ying and S.L. He "Compact and low profile co-located MIMO antenna structure with polarisation diversity and high port isolation" Electronics Letters 21st January 2010 Vol. 46 No. 2
- 16. N. S. Awang Da, M. R. Dzulki°i, and M. R. Kamarudin "Polarization Diversity Monopole Antenna" PIERS Proceedings, Cambridge, USA, July 8, 2010
- 17. AtifJamill, Mohd Zuki YUSOffl, Noorhana Yahya, "Current Issues and Challenges of MIMO Antenna Designs".
- 18. Arogyaswami J. Paulraj Dhananjay A. Gore, Rohit U. Nabar, And Helmut Bölcskei, "An Overview of MIMO Communications—AKey to Gigabit Wireless" Proceedings Of The IEEE, VOL. 92, No. 2, February 2004
- 19. K. Chung and J.H. Yoon. "Integrated MIMO antenna with high isolation characteristic" ELECTRONICS LETTERS 15th February 2007 Vol. 43 No. 4

- Sema Dumanli, Chris J. Railton, and Dominique L. Paul, "A Slot Antenna Array With Low Mutual Coupling for Use on Small Mobile Terminals" IEEE Transactions On Antennas And Propagation, Vol. 59, No. 5, May 2011
- 21. Belgacem Aouadi and Jamel Belhadj Tahar, "Improved antenna diversity system by low correlation between elements exploiting Single-Negative Metamaterials" 2012 24th International Conference on Microelectronics (ICM)
- 22. Chouhan, Sanjay, Vivek Singh Kushwah, and Jitendra Yadav. "Two element multi-slotted MIMO antenna for dual band applications using FR-4 material." Materials Today: Proceedings (2021).
- Maan A., Pitta P., Yadav J. (2018) Performance Evaluation of Rectangular Fins by Modeling and Simulations. In: Siddiqui N., Tauseef S., Abbasi S., Rangwala A. (eds) Advances in Fire and Process Safety. Springer Transactions in Civil and Environmental Engineering. Springer, Singapore
- 24. Yadav J., Agnihotri G. (2018) Circumvention of Friction-Induced Stick-Slip Vibration by Modeling and Simulation. In: Singh R., Choudhury S., Gehlot A. (eds) Intelligent Communication, Control and Devices. Advances in Intelligent Systems and Computing, vol 624. Springer, Singapore
- 25. Jitendra Yadav and Geeta Agnihotri (2017), "Modeling and Simulation of the Dynamic Response of a Generic Mechanical Linkage for Control Application Under the Consideration of Nonlinearities Imposed by Friction", In Springer Proceedings of the International Conference on Nano-electronics, Circuits & Communication Systems, Lecture Notes in Electrical Engineering 403
- Jitendra Yadav & G. Agnihotri, "Proposed Critical Damping for a Spring Mass System to Avoid Stick Slip" ,Springer Journal of the institution of engineers (India): Series C Volume 96, Number 3, PP 331-335, July-September 2015.
- 27. Yadav, Jitendra, et al. "Nonlinear dynamics of controlled release mechanism under boundary friction." Results in Engineering 11 (2021)
- Yadav J., Pitta P., Maan A. (2018) Swing Tower of Loader Backhoe Arm for Dynamics and Stress Analysis by Modeling and Simulation. In: Siddiqui N., Tauseef S., Abbasi S., Rangwala A. (eds) Advances in Fire and Process Safety. Springer Transactions in Civil and Environmental Engineering. Springer, Singapore
- 29. Dravid Shriram, Jitendra Yadav, and Santosh Kumar Kurre. "Comparison of loosening behavior of bolted joints using plain and spring washers with full-threaded and plain shank bolts." Mechanics Based Design of Structures and Machines (2021)
- 30. R. Kumar, R. K. Pachauri, P. Badoni, D. Bharadwaj, U. Mittal, and A. Bisht, "Investigation on parallel hybrid electric bicycle along with issuer management system for mountainous region," J. Clean. Prod., 2022; 362:132430
- 31. R. Kumar, N. J. Ahuja, M. Saxena, and A. Kumar, "Automotive Power Window Communication with DTC Algorithm and Hardware-in-the Loop Testing," Wirel. Pers. Commun., 2020;114 (4): 3351–3366
- 32. C. S. Meera, S. Sunny, R. Singh, P. S. Sairam, R. Kumar, and J. Emannuel, "Automated precise liquid transferring system," 2014:1-6
- 33. A. Kumar, R. Kumar, A. Jain, A. Pandey, S. Thapliyal, and A. Sharma, Automatic street lighting system, vol. 624. Springer Singapore, 2018.
- 34. A. Pal, R. Kumar, and V. R. Sanal Kumar, "Conceptual design of an automatic fluid level controller for aerospace applications," Proc. IEEE Int. Conf. Soft-Computing Netw. Secur. ICSNS 2015, 2015,
- 35. R. Kumar, K. Bansal, A. Kumar, J. Yadav, M. K. Gupta, and V. K. Singh, "Renewable energy adoption: Design, development, and assessment of solar tree for the mountainous region," Int. J. Energy Res. 2021; 1–17
- 36. R. Kumar, P. K. Dwivedi, D. Praveen Reddy, and A. S. Das, "Design and implementation of hydraulic motor based elevator system," 2015
- 37. Yadav, Jitendra, et al. "Identification of damping prohibiting stick-slip form friction influenced dynamic system." Proceedings of the Institution of Mechanical Engineers, Part C: Journal of Mechanical Engineering Science (2022): 09544062221135517.